64bit Driver Installation Guide

- 1. Visit http://www.ngohq.com/home.php?page=dseo to download this program.
 - ** In case the above link is dead, please simply search "Driver Signature Enforcement Overrider" by Google. **
- 2. Double click



dseo13b.exe to run the program.

** Note: User Account Control (UAC) must be disabled in-order to use this tool.**

3. Click "Next".



4. Click "yes".



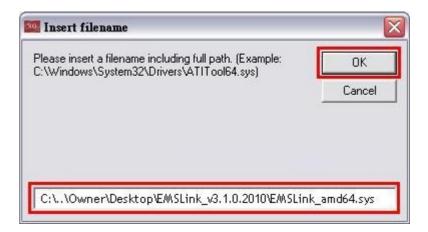
5. Select "Enable Test Mode", and click "Next".




6. Select "Sign a System File", and click "Next".



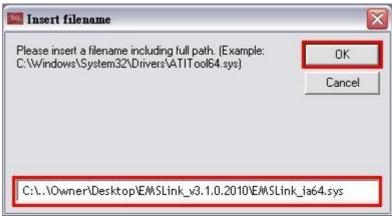
7. Enter the location of the file "EMSLink_amd64.sys", and click "OK".



8. Select "Sign a System File", and click "Next".



9. Enter the location of the file "EMSLink_ia64.sys", and click "OK".



- 10. Select "Exit" and click "Next" to exit the program.
- 11. Reboot your PC.
- 12. Plug the EMS product to PC, and install the driver as usual.(i.e. direct the installer to the location of EMSLink_ia64.sys and EMSLink_amd64.sys)

